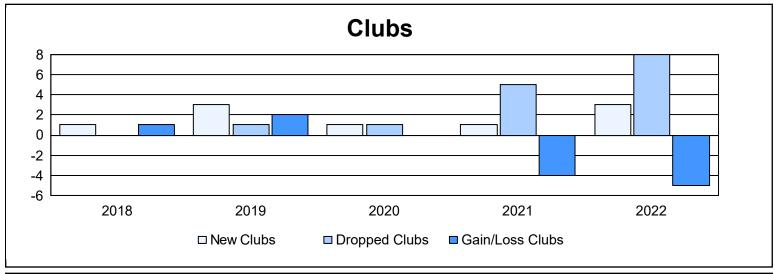
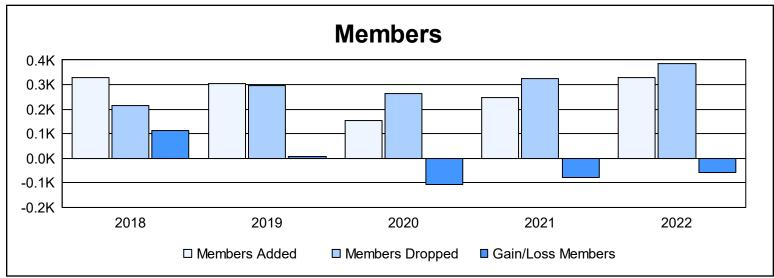
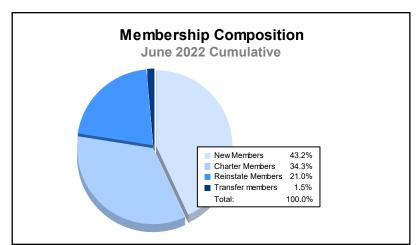
District LA 6

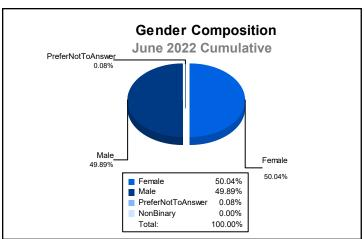
As of June 2022 Cumulative

Year	New Clubs	Dropped Clubs	Gain/ Loss Clubs	New Members	Charter Members	Reinstate Members	Transfer Members	Total Member Added	Total Members Dropped	Gain/ Loss Members
2017-2018	1	0	1	257	35	34	2	328	215	113
2018-2019	3	1	2	189	91	22	1	303	295	8
2019-2020	1	1	0	89	44	14	8	155	262	-107
2020-2021	1	5	-4	177	59	10	2	248	326	-78
2021-2022	3	8	-5	142	113	69	5	329	387	-58
Average	2	3	-1	171	68	30	4	273	297	-24









MBR0065 Page 2 of 2 3/8/2023 9:27:01AM